

## PChome Group Company Overview



### **Company Profile**

- Established: July 1998
- Public listing: Jan 2005(stock symbol:8044-TT)
- Main business: e-commerce
- HQ location: Taipei, Taiwan
- Business location: Primary Taiwan
- Founder:



**Hung Tze Jan**Chairman

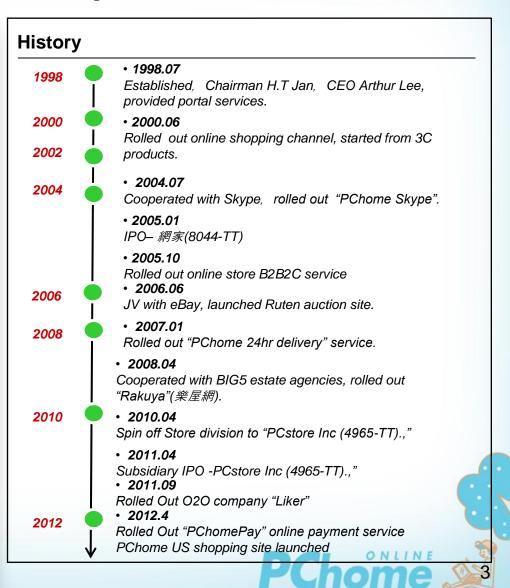


Arthur Lee CEO

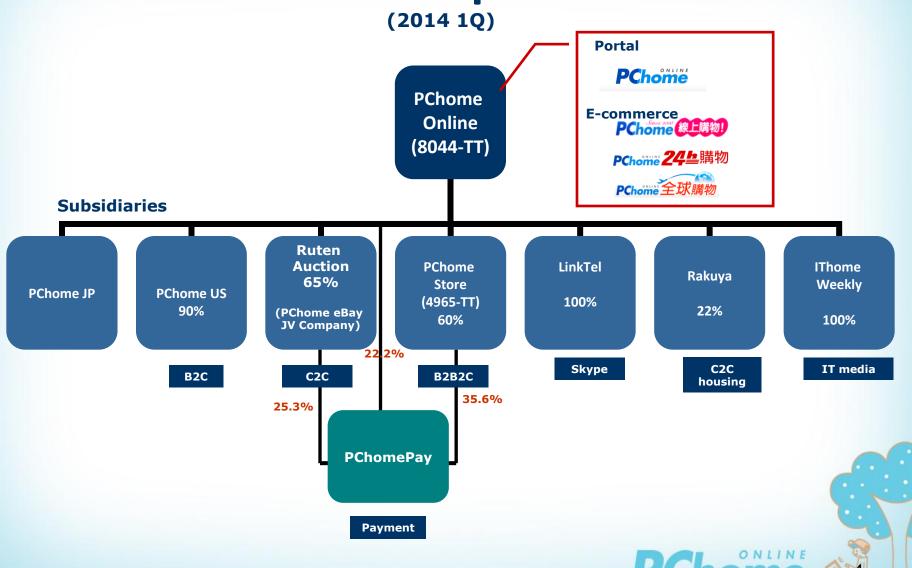


### **PChome Group Milestone**





### **PChome Group Structure**



#### **3 Major E-commerce Platform**

Туре	B2C Online Shopping	B2B2C Online Shopping Mall	C2C Online Auction
Business Model	Shopping site → Consumer	Online Store → Marketplace platform→ Consumer	Seller → Auction platform→ Buyer
Revenue Target	General customer	SME	Professional seller/ Casual seller
Global Icon	Amazon.com	Rakuten	еВау
PChome E-commerce Layout	PChome 24 時物!	PChome 商店街! *** store.pchome.com.tw	www.Ruten.com.tw a PChome & eBay.JV
Note	Parent Company (8044-TT)	Subsidiary.(4965-TT) Holding 60%	Subsidiary. holding 65%  Joint venture with eBay



# Online Retailing Business Highlight



# PChome 24上購物



#### **PChome 24h Shopping Overview**



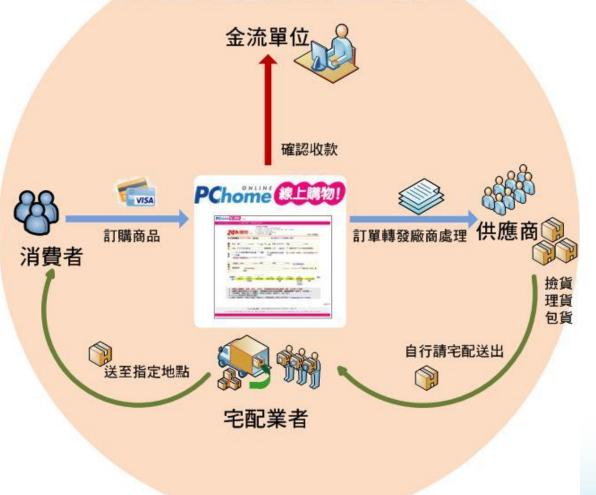
## PChome 24 片類物

Once an order has been placed on the website, the delivery will be made within 24 hrs

- Launched : 2007.01
- http://24h.pchome.com.tw
- Service Model: Consignment in-stock central warehouse
- SKU: over 1,000,000
- On time rate : 99.68%
- 24 hrs delivery guarantee
- Taipei city 6hrs delivery (2013.Dec,Beta)

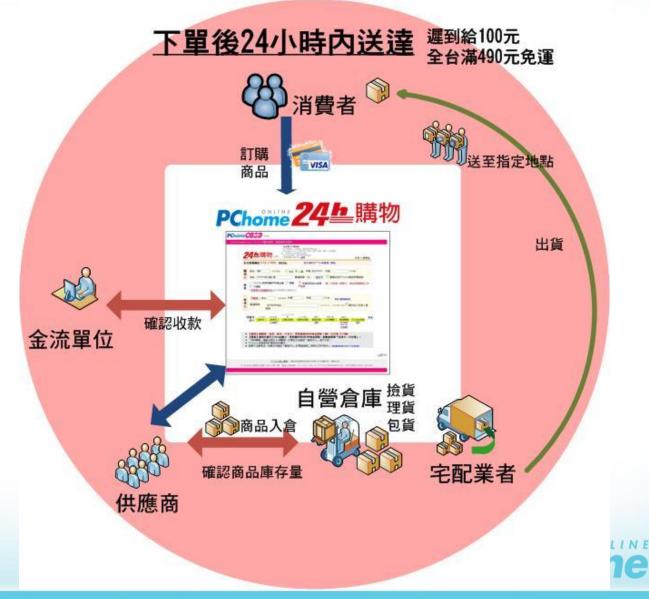
# PChome shopping Traditional Order transfer model

轉單模式:購買後3-7天到貨



ONLINE

# PChome 24h Shopping Consignment Model



#### 24h Shopping on-time delivery %: 99.68%





### Pick, Pack and Deliver











#### Real-time order, Stock & Delivery









#### **Subsidiaries**

Marketplace Highlight

- PChome Store
- Ruten Auction

Payment Service HighlightPChome Pay

#### **PChomeStore Inc.**

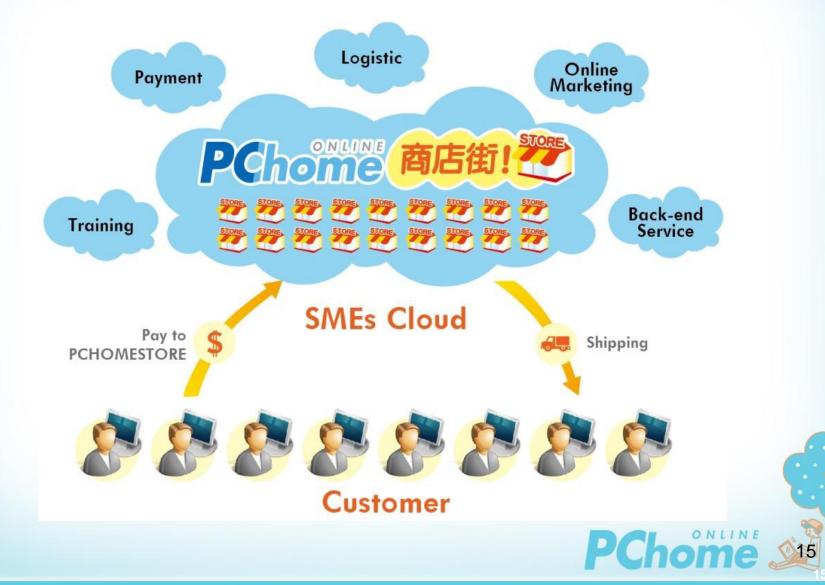




http://store.pchome.com.tw

- IPO in Apr. 2011 (4965-TT)
- Service launched:2005.10
- http://www.pcstore.com.tw
- # of Stores: 16,358 ('14,03)
- # of items:15,438,972 ('14,03)
- HQ location: Taipei, Taiwan
- Employee: 125

#### **PCStore SME E-commerce Cloud**



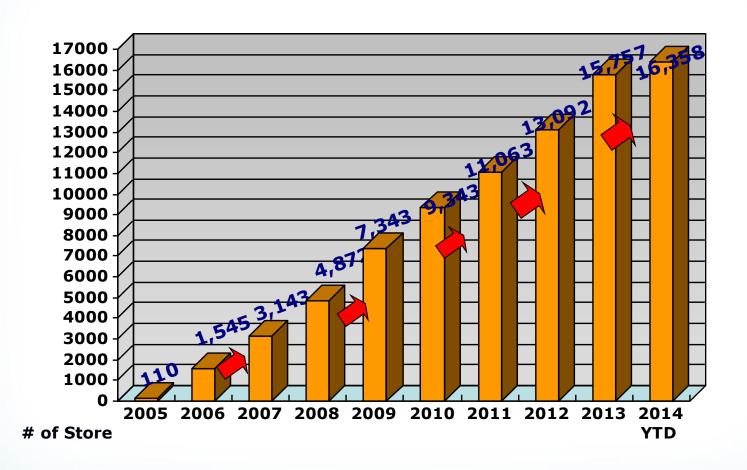
#### **PCstore Revenue Model**

Online Store Set- up Fee (one-time charge)	Annual maintenance Fee	Sales Commission (by orders)	Value-add Service	Payment Methods
NT\$40,000	NT \$3,000 (2nd year and after)  For new register stores after Nov. 2011	2% (5% after 2nd year)* + payment surcharge	NT\$50~ NT\$5,000 (Web Ads and extension courses)	ATM Credit Card CVS Kiosk COD

(2014.01)



# # of Stores 2005 - YTD (Concurrent)



#### **Ruten Auction**





=





Established : 2006.09

PChome holding 65%

• # of Listing : 55,614,552('14,03)

Business model: final value fee,
 advertisement

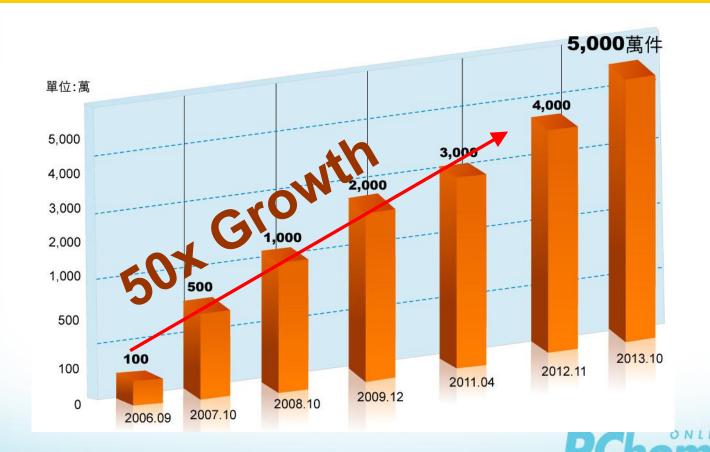
• Final value fee: 1.5% (Since '09.11)

• # of seller : Over 900,000

• # of web member: Over 7Mn

#### **Listing is Power**

#### **Live Listings 50X Growth in 7Years**



## **Listing Per Capita**

country/No. 1 Marketplace	Listing Per Capita		
Taiwan/Ruetn	2.15		
Japan/Rakuten	1.14		
Korea/G-market	0.75		
china/TaoBao	0.66		
US/eBay	0.12		
Germany/eBay	0.56		
UK/eBay	0.91		

### Taiwan x Ruten

No. 1 Listing per capita Of the World

2.15 listing / Person



### Ruten Auction Service Flow



1.支付連

(信用卡、ATM、餘額)

- 2.賣家銀行帳號轉帳
- 3.貨到付款
- 4.超商取貨付款



賣家

#### 賣家出貨方式

- 1. 超商取貨
- 2. 郵局寄送
- 3. 宅配快遞
- 4. 面交





# Third Party Payment Highlight • PChome Pay



## PChomePay Company Profile

- Founded: 2011.8
- Position : 3rd party payment service
- Current Paid-in Capital: NTD\$ 450 Million
- Staff Number: 15
- Current Service: ATM escrow, Credit card payment, Credit card installment

## **Operating Facts**

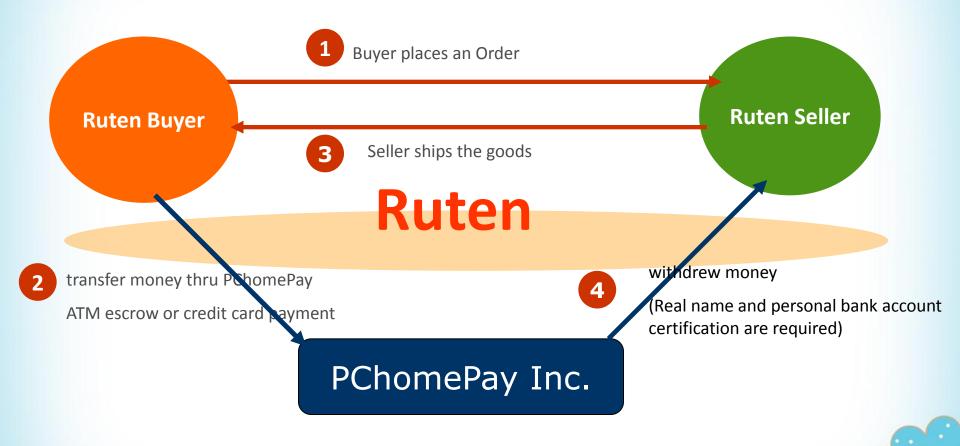
#### Service

- ATM escrow: Mar. 2012
- Credit card payment: Apr.2013
- Credit card installment: Jan. 2014

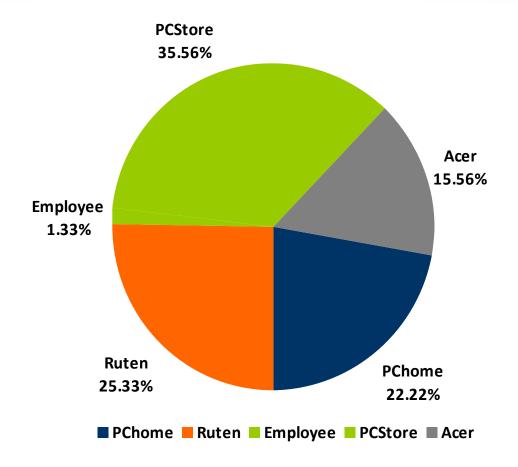
#### Current penetration status on Ruten

- # of listing provide PChomePay (ATM& Credit card) : 26,000,000
- # of listing provide PChomePay Credit card: 9,000,000
- # of listing provide PChomePay Credit card installment : 2,500,000

## **PChomePay & Ruten Service Flow**



## **PChomePay Shareholder Structure**



Paid-in Capital:NTD \$450 million

# Financial Update



#### 2013 vs 2012 Income statement

(IFRS-consolidated)

NTD :000	2013	%	2012	%	Variance
Revenue	16,309,196	100.0%	14,708,974	100.0%	10.9%
Gross Margin	2,780,009	17.0%	2,424,603	16.5%	14.7%
Operating Expense	2,116,355	13.0%	1,940,691	13.2%	9.1%
marketing Expense	1,634,918	10.0%	1,518,050	10.3%	7.7%
Aministration expense	331,340	2.0%	289,389	2.0%	14.5%
R&D expense	150,097	0.9%	133,252	0.9%	12.6%
Operating Income	663,654	4.1%	483,912	3.3%	37.1%
Net non-operating income	25,324	0.2%	11,780	0.1%	115.0%
Net income before tax	688,978	4.2%	495,692	3.4%	39.0%
Net income after tax	547,510	3.4%	427,667	2.9%	28.0%
Attributable to					
Shareholders of parent company	506,756	3.1%	392,575	2.7%	
Minority Interest	40,754	0.2%	35,092	0.2%	
Opening cash balance	2,929,153		2,887,802		
Closing cash balance	3,781,417		2,929,153		-

## **2013 Dividend Policy**

- 2013 Net Income: NTD \$506,756,000
- EPS:NTD \$6.16
- Cash Dividend: NTD \$3.61/per share
- Stock Dividend: NTD \$0.56/per share



## Thank you

