

PChome Group Company Overview

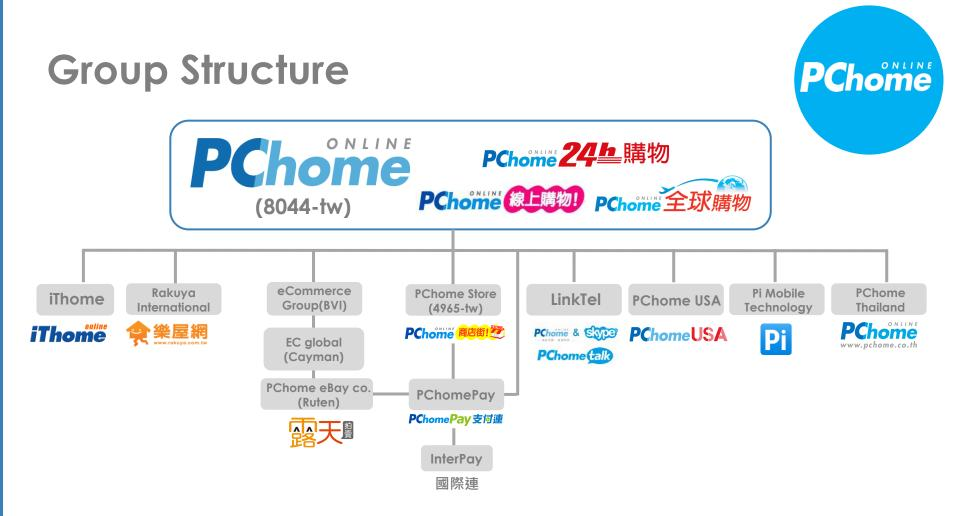
Taiwan's Leading e-Commerce Group





PChome GROUP

No.1 Online Payment Service





PChome Group



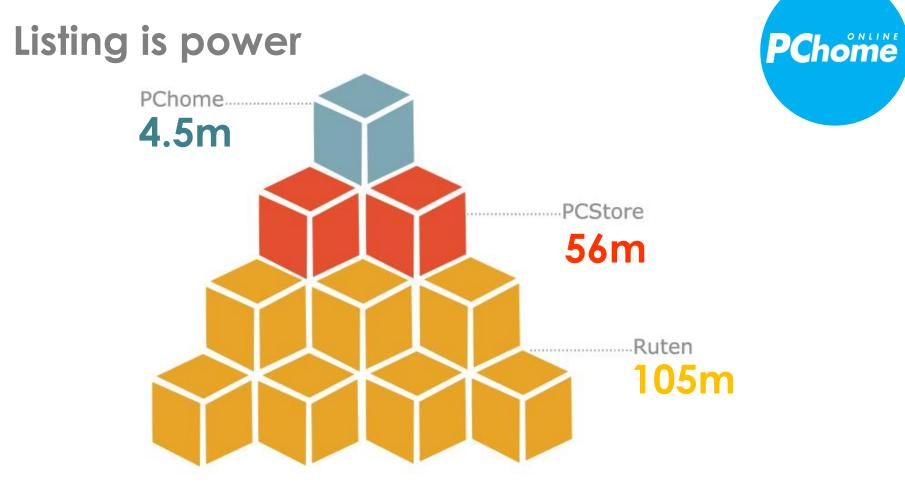
Web service

Payment









B2C Shopping



Launched: January, 2007

SKU: Over 1,700,000 in stock

24 hrs delivery guarantee

Taipei City 6hrs delivery



International Shipping to 104 countries



Launched: January, 2000



Launched: April, 2015



PChome24上購物

PChome 24hr shipped 1,500,000 products across Taiwan



Launched: January, 2007 SKU: Over 1,700,000 in stock Warehouse: 99,000 square meters (Data as of Q4, 2015)



We guarantee 24 hour delivery service in Taiwan



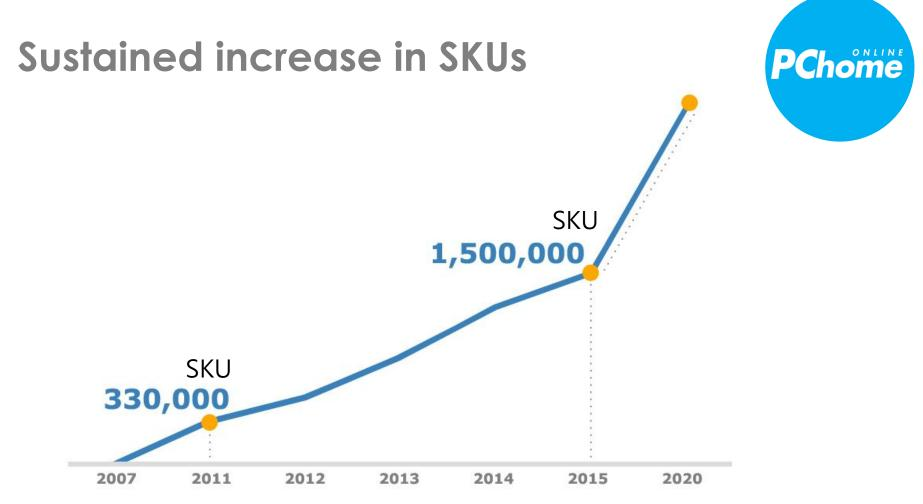


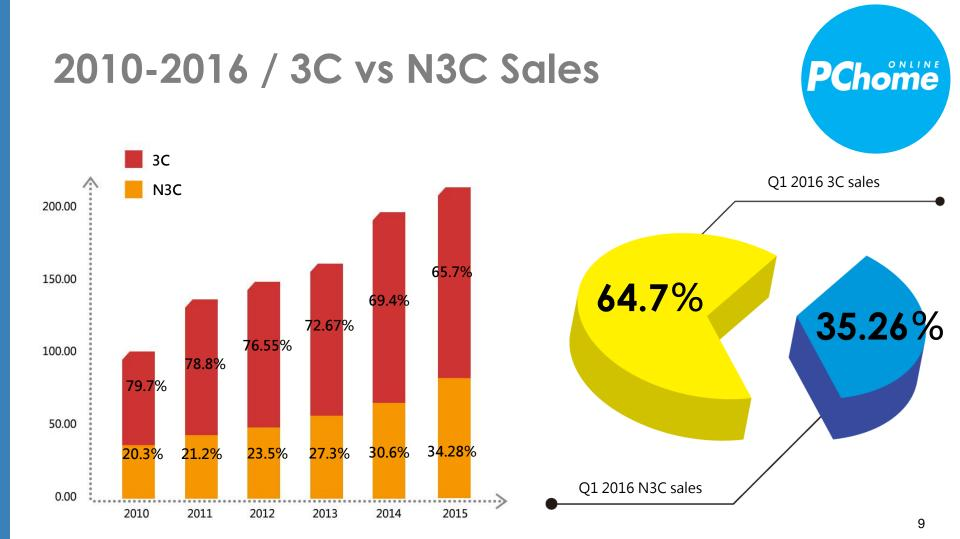


Receive NT100 (Cash point) for late Delivery

Real-time order checking system











C2C Marketplace




PChome 商店街!

Over 20,000 stores opened by SMEs

PChomeUSA

Over 4,870,000 listings Best choice for Chinese American to start an online store **PChome** www.pchome.co.th Beta launched in September, 2015





Country/EC market leader



Payment (\$1)

Payment

PChomePay支付連

Over 66,000,000 listings online payment can be made through PChome Pay, which is the largest Online payment service in Taiwan.

PChomePay aure 47000 70FME 20F02 8562 656 運収 1218 A STREET BL. sole strike O BEN/HE : 1 7002 18 O RH287881 1 50.000 x C CARGO CONTRACTOR CON \$7801 BUSCEP 0.92 ACCORDER. **東京行動領市** 1 580,000 -THE R OF COMPANY MOTOR | EDITORY | DAMAGED | BOARD | DIRACIS | BORAT

Copyright © PChomePay Inc. All rights inserved. #19/#de : 03.2700-5066.###style : d8--million 01:30-12:00 13:30-17:00 cp:rright@-pcien@txefaxmertsize - enterei@earneredax - taimine i

了 行動錢包

Pi pioneers on mobile barcode payment technology. Let Consumers can easily complete payment process at storefront with barcodes in their smartphones.



Online Payment can be made through PChome Pay



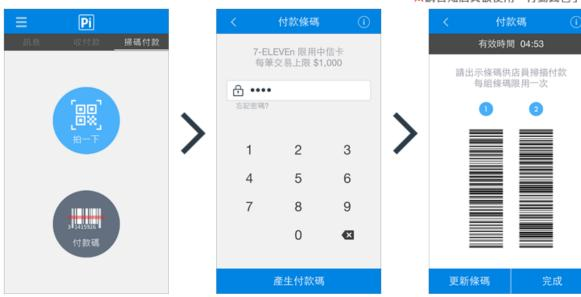


14

Pi mobile wallet can be used in 5,000 physical stores in Taiwan








※請告知店員欲使用「行動錢包」結帳



Business Development Plans



In future, you will see more Taiwanese goods in PChome warehouses,

產器到

0301007



In future, PChomePay provides online payment services on various platforms PChome

Pchome 商店街! 24 上 購物 Other

Ruten will expand into Asian market and introduce more Asian goods







Financial Update

2016 vs 2015 Q1 YTD Income statement (IFRS-consolidated)

IFRS-Consolidated					
NTD :000	2016 1Q	%	2015 1Q	%	Variance
Revenue	6,773,079	100.0%	5,721,295	100.0%	18.4%
Gross Margin	1,148,817	17.0%	981,924	17.2%	17.0%
Operating Expense	795,107	11.7%	694,545	12.1%	14.5%
marketing Expense	604,540	10.3%	527,937	9.2%	14.5%
Aministration expense	126,766	1.1%	109,074	1.9%	16.2%
R&D expense	63,801	0.6%	57,534	1.0%	10.9%
Operating Income	353,710	5.2%	287,379	5.0%	23.1%
Net non-operating income	3,814	0.1%	583	0.0%	554.2%
Net income before tax	357,524	5.3%	287,962	5.0%_	24.2%
Net income after tax	291,522	4.3%_	237,720	4.2%_	22.6%
Attributable to					
Shareholders of parent company	272,309	4.0%	212,325	3.7%	
Minority Interest	19,213	0.3%	25,395	0.4%	

IEDC Concolidated

2016 vs 2015 Q1 Balance Sheet (IFRS-consolidated)

ASSETS	2016.3.31		2015.3.31		Variance
	Amount	%	Amount	%	Amount %
Cash and cash equivalents	8,124,255	79	4,832,243	70	3,292,012 68.1
Notes receivable, net	5,072	0	4,930	0	142 2.9
Accounts receivable, net	304,271	3	357,137	5	(52,866) -14.8
Other receivables	495,730	5	418,912	6	76,818 18.3
Inventories, net	413,975	4	397,852	6	16,123 4.1
Other financial assets-current	308,011	3	401,011	6	(93,000) -23.2
Other current assets	39,295	0	34,596	1	4,699 13.6
Current Assets:	9,690,609	94	6,446,681	93	3,243,928 50.3
Non-current Assets:	598,677	6	458,011	7	140,666 30.7
TOTAL ASSETS	10,289,286	100	6,904,692	100	3,384,594 49.0
LIABLITIES AND STOCKHOLDERS' EQUITY					
Notes payple	880	0	2,875	0	(1,995) -69.4
Accounts payable	2,060,577	20	1,735,418	25	325,159 18.7
Other payable	576,732	6	592,241	9	(15,509) -2.6
Current tax liabilities	221,815	2	183,077	3	38,738 21.2
Other current liabilities	1,393,751	14	1,442,842	21	(49,091) -3.4
Current Liability:	4,253,755	42	3,956,453	58	297,302 7.5
Non-current Liability:	14,238	0	24,203	0	(9,965)
TOTAL LIABILITIES	4,267,993	41	3,980,656	58	287,337 7.2
Total owners' equity attributable to equity holders of the parent company	5,277,612	50	2,327,531	33	2,950,081 126.7
Non-controlling Interest	748,681	7	596,505	9	152,176 25.5
TOTAL STOCKHOLDERS' EQUITY	6,026,293	59	2,924,036	42	3,102,257 106.1
TOTAL LIABILITIES AND STOCKHOLDERS' EQUITY	10,294,286	100	6,904,692	100	3,389,594 49.1



Thank you!!