

PChome Group Company Overview

Taiwan's Leading e-Commerce Group



PChome Group....





The Largest e-Commerce company in Taiwan

No.1 B2C Shopping Website

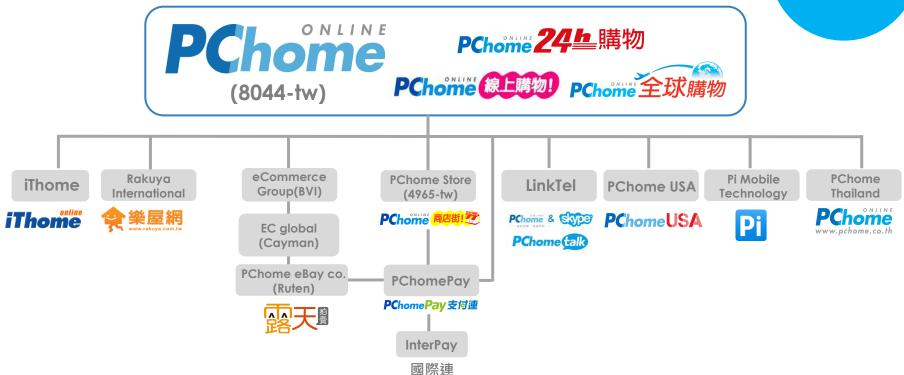
No.1 C2C Marketplace

No.1 Online Payment Service



Group Structure







PChome Group

B2C



C2C



Web service





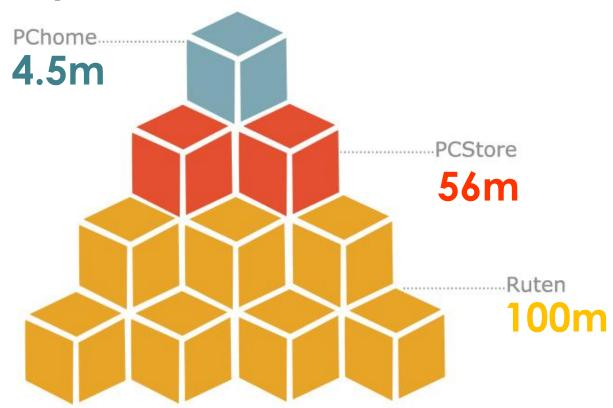


Payment



Listing is power





B2C Shopping





Launched: January, 2007

SKU: Over 1,700,000 in stock

24 hrs delivery guarantee

Taipei City 6hrs delivery



International Shipping to 104 countries



Launched: January, 2015



Launched: April, 2015



PChome 24上購物

PChome

PChome 24hr shipped 1,500,000 products across Taiwan





Launched: January, 2007 SKU: Over 1,700,000 in stock Warehouse: 99,000 square meters (Data as of Q4, 2015)



We guarantee 24 hour delivery service in Taiwan







On-time rate: **99.68**%

Receive NT100 (Cash point) for late Delivery

Real-time order checking system

收到訂單11:14



撿貨11:24



理貨11:47



出貨11:58

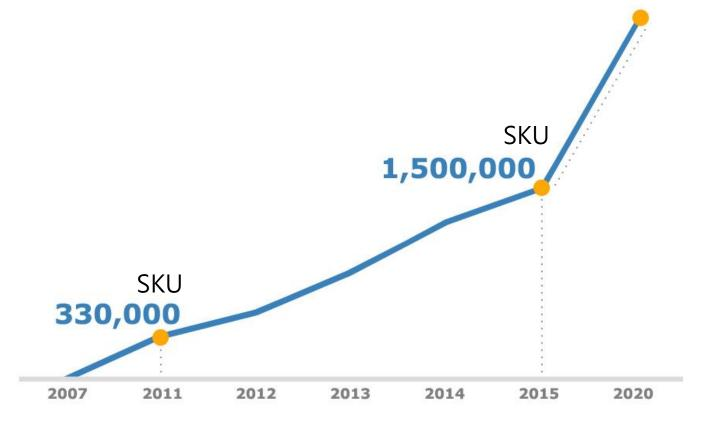


已送達16:22



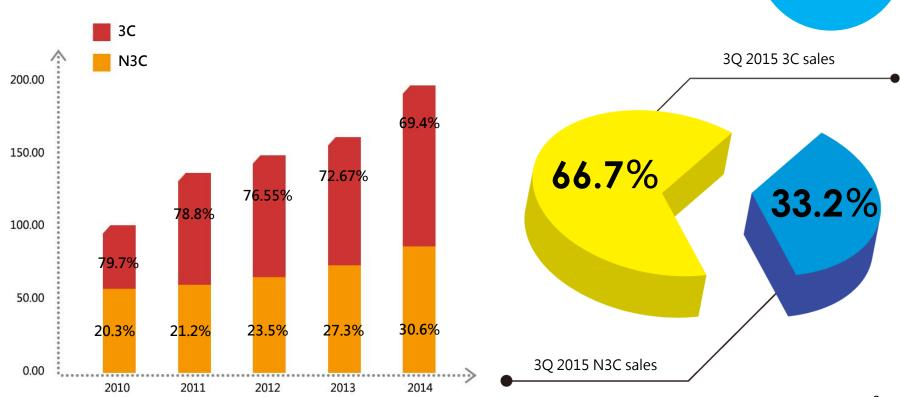
Sustained increase in SKUs





2010-2015 / 3C vs N3C Sales





PChome



C2C Marketplace





PChome 商店街!

Over 20,000 stores opened by SMEs

PChomeUSA

Over 4,870,000 listings
Best choice for Chinese
American to start an online store

PChome

www.pchome.co.th

Beta launched in September, 2015

Over 100,000,000+ live listings in Ruten



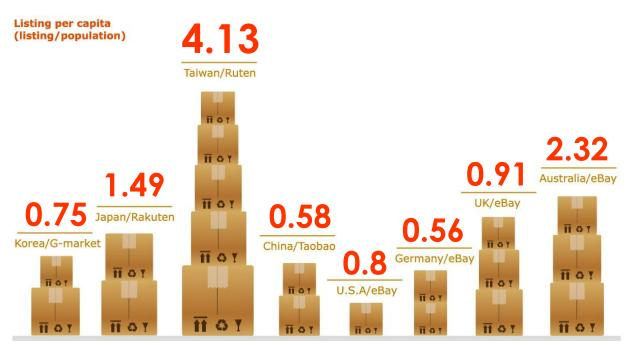




Listing per Capita

Listing Per Capita





Country/EC market leader



Payment (S)

Payment



PChomePay支付連

Over 66,000,000 listings online payment can be made through PChome Pay, which is the largest Online payment service in Taiwan.



Pi

行動錢包

Pi pioneers on mobile barcode payment technology. Let Consumers can easily complete payment process at storefront with barcodes in their smartphones.



Online Payment can be made through PChome Pay



PChomePay支付連

No.1 Online payment service in Taiwan











Coming soon.....

PChome

Pi mobile wallet can be used in 5,000 physical stores in Taiwan





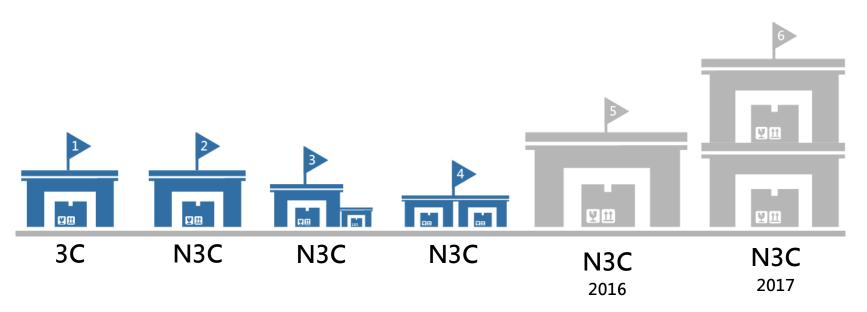


2016-2017

Business Development Plans

In future, we will expand to 6 warehouses and increase more SKUs







In future, PChomePay provides online payment services on various platforms





Ruten will expand into Asian market and introduce more Asian goods







Financial Update

2015 vs 2014 3Q YTD Income statement

(IFRS-consolidated)

NTD :000	2015 1-3Q	%	2014 1-3Q	%	Variance
Revenue	16,916,365	100.0%	14,602,057	100.0%	15.8%
Gross Margin	2,898,142	17.1%	2,520,587	17.3%	15.0%
Operating Expense	(2,128,251)	-12.6%	(1,865,173)	-12.8%	14.1%
Operating Income	769,891	4.6%	655,414	4.5%	17.5%
Net non-operating income	20,147	0.1%	27,980	0.2%	-28.0%
Net income before tax	790,038	4.7%_	683,394	4.7%	15.6%
Tax	(174,503)	-1.0%	(133,586)	-0.9%	30.6%
Net income after tax	615,535	3.6%	549,808	3.8%	12.0%
Attributable to					
Shareholders of parent company	556,121	=	483,853		
Minority Interest	59,414	_	65,955		

2015 vs 2014 Q3 Balance Sheet

(IFRS-consolidated)

	2015.9.30 2014.9.30		2014.9.30	
ASSETS	amount	%	amount	%
Current Assets				
Cash and cash equivalents	4,856,445	68	4,226,916	73
Notes receivable, net	3,991	0	6,294	0
Accounts receivable, net	449,367	6	324,596	6
Other receivables	423,087	6	163,484	3
Inventories, net	391,391	6	377,865	7
Other financial assets-current	347,011	5	193,611	3
Other current assets	61,800	<u>1</u>	_33,593	2
Current Assets :	6,533,092	92	5,326,359	93
Non-Current Assets:	568,174	8	412,815	<u>93</u> <u>8</u>
TOTAL ASSETS	7,101,266	100	5,739,174	100
LIABILITIES AND STOCKHOLDERS' EQUITY				
Current Liabilities				
Notes payple	5,802	0	5,450	0
Accounts payable	1,791,390	25	1,649,803	29
Other payable	567,905	8	474,435	8
Current tax liabilities	99,017	2	83,005	1
Other current liabilities	1,410,470	20	1,054,920	18
Current Liabilities :	3,874,584	55	3,267,613	<u>57</u>
Non-current Liabilities :	25,176	0	20,065	0
TOTAL LIABILITIES	3,899,760	<u>55</u>	3,287,678	<u>57</u>
Total owners' equity attributable to equity holders of the parent				
company	2,493,301	35	1,930,218	34
Non-controlling Interest	708,205	10	521,278	9
TOTAL STOCKHOLDERS' EQUITY	3,201,506	45	2,451,496	43
TOTAL LIABILITIES AND STOCKHOLDERS' EQUITY	7,101,266	100	5,739,174	100

2015 9 30

2017 0 30





Thank you!!